18 EXCEL MISTAKES TO AVOID!





Download in hi-res: https://bit.ly/18excel-mistakes

75 B

95 A

С

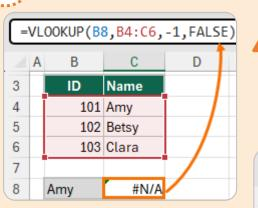
65

Lacks

insights!

Slow to interpret

Relying too much on VLOOKUP

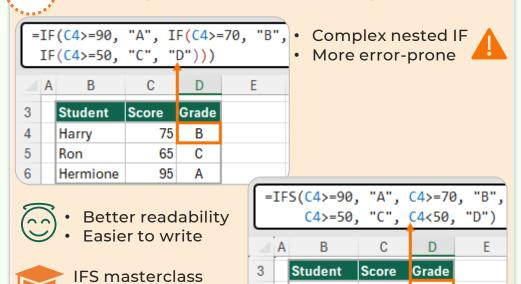


Use INDEX+MATCH or XLOOKUP that lookup in any direction

VLOOKUP can't lookup columns to the left

=XLOOKUP(B8,C4:C6,B4:B6)				
4	Α	В	С	D
3		, ID	Name	
4		101	Amy	
5		102	Betsy	/
6		103	Clara	
7				
8		Amy	101	

2 Nesting IF instead of using IFS

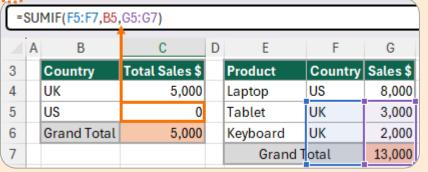


Harry

Hermione

Ron

Forgetting to use F4 for Absolute References



 Incomplete range selection while dragging the formula down

Incorrect calculations

Pro Tip: you can also use mixed references, such as A\$1 or \$A1, if < required

	=SUMIF(\$F\$4:\$F\$6,B5,\$G\$4:\$G\$6)						
4	Α	В	С	D	Е	F	G
3		Country	Total Sales \$		Product	Country	Sales \$
4		UK	5,000		Laptop	US	8,000
5		US	8,000		Tablet	UK	3,000
6		Grand Total	13,000		Keyboard	UK	2,000
7					Grand 1	otal	13,000

Forgetting to Freeze Panes

4				
	Α	В	C	D
26		SSD	1,501	2,390
27		Headset	1,743	1,665
28		Earphone	1,098	2,505
29		Earbuds	784	1,972

Freeze panes line Cost Price Sales Price 26 SSD 1,501 2,390 27 Headset 1,743 1,665 2,505 28 Earphone 1,098 29 Earbuds 784 1,972 User loses track of headers while scrolling down.

How to: Select row below headings > View tab > Freeze Pane dropdown > Select Freeze Panes

Pro Tip: Use Excel Tables to enable auto-freeze

Not using Conditional Formatting

Product	Actual Sales \$	Target Sales \$	Hit or Miss %
Laptop	1,140	1,000	14%
Controller	930	1,030	-10%
SSD	1,200	1,000	20%
Camera	840	1,000	-16%

https://bit.ly/fn-ifs

How to: Home > Conditional Formatting > Set your rules

Product	Actual Sales \$	Target Sales \$	Hit or	Miss %
Laptop	1,140	1,000		14%
Controller	930	1,030		-10%
SSD	1,200	1,000		20%
Camera	840	1,000		-16%

Not using Data Validation

Date	Sales Rep	Sales \$	Inconsistent or
1/15/2024	Amy	1,140	incorrect data
2/10/2024	Amyy	930	entry
4/20/2024	Emy	840	

 Alerts users of incorrect input

· How to: Data tab > Data Validation > Set your rules

ata Sales Rep Sales \$

Date 1/15/2024 Amy **1,140** 2/10/2024 Amy 930 Betsy 4/20/2024 840 Clara

Ignoring Remove Duplicates

Order ID	Sales \$
ABC-1001	8,000
ABC-1002	3,000
ABC-1001	8,000
Total Orders	3

aggregates

Getting incorrect

Overlooking

duplicates

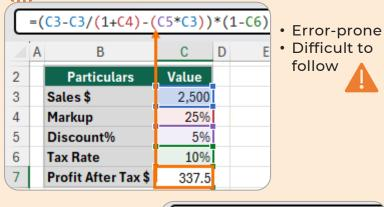
Sales \$ Order ID Correct ABC-1001 8,000 ABC-1002 3,000

 Quick & easy duplicate removal

aggregates

• How to: Data tab > Remove Duplicates

11 Overcomplicating formulas

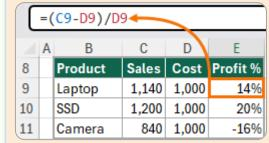


 Break formula into helper cells/columns Reduce errors

Pro Tip: Use LE function to define intermediary steps

4	E	F	
2	Step	Value	
3	Cost\$	2,000	
4	Discount \$	125	
5	Profit Before Tax \$	375	
6	Tax\$	37.5	
7	Profit After Tax \$	337.5	

8 Skipping Named Ranges



Formulas lack readability

Complex formulas become confusing

 Enhances formula readability

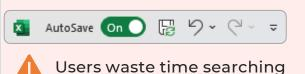
 Multi-sheet formulas become easier to understand

 How to: Select data > Formulas tab > Define Name

=(Nr_Sales-Nr_Cost)/Nr_Cost					
	Α	В	С	D	Е
8		Product	Sales	Cost	Profit %
9		Laptop	1,140	1,000	14%
10		SSD	1,200	1,000	20%
11		Camera	840	1,000	-16%

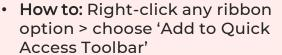
Pro Tip: Use Excel Tables with structured references

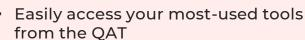
Not customizing the **Quick Access Toolbar**



AutoSave On ○ 🖫 り ~ 😸 🖽 ~ 🗊 ~ 🖘

for frequently-used functions





Use ALT + # keyboard shortcut



Check out these Top 9 QAT Icons Recommended by **Excel Community**

(10) Not using Paste Special

Total Orders



 Inconsistent Formatting Unintended formula or formatting copy over

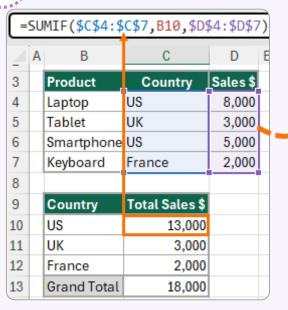
DO NOT reformat, Use CTRL + ALT + V **Select Formats**

 Choose what to paste (values, formats, formulas, etc.)

 Consistent formatting Prevent errors

Pro Tip: Paste Special is not just for pasting as values, check out Top 10 paste special tricks.

12 Ignoring PivotTables for data analysis



Manual data summarization

• Error-prone Doesn't update for new data



 Plug & Play – Manual calculation not required

 Less error-prone Easily refreshes for new data

BECOME A PIVOTTABLE EXPERT!



13 Not using Slicers with PivotTables



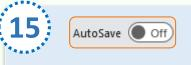
Slicers are more interactive & intuitive

Slicers grey out items with no data giving better insights

ct	(All)	Less intuitive filtering'All' under products filter is
try 🟋	Total Sales \$	misleading i.e. 'Keyboard' in
	3,000	Slicer is showing no data at
	13,000	this filter level.
Total	16,000	



Not knowing these 239 keyboard shortcuts wasting time using the mouse.

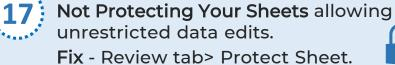


Not using AutoSave – losing data due to unexpected file crashes.



l simply

16. Manually sorting & filtering data Fix - use CTRL+SHIFT+L to add filters to data.



Skipping AutoSum

Fix – Home tab > AutoSum to quickly add, average, or count data.



in Follow me for tips and tutorials